






# TAPESTRY AVAILABLE SIZES

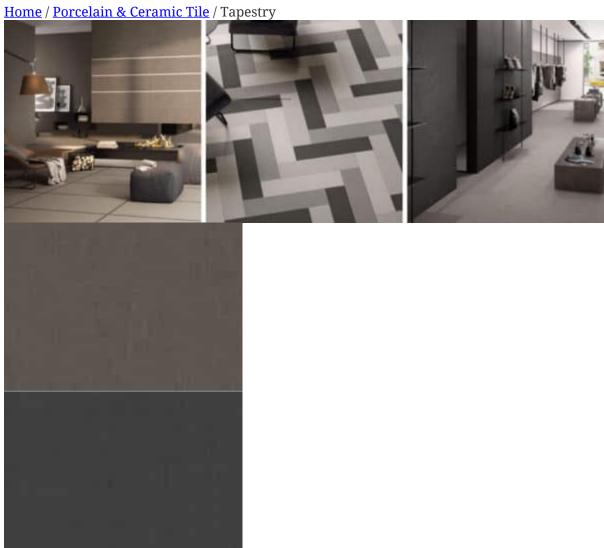
Sizes	Туре	Style	Finish Thickness	Sqft/Carton	Pieces/Box	Recommended Grout Joint
12x24	Porcelain	Rectified	Matte	13.56	7	
6x24	Porcelain	Rectified	Matte	3.88	4	
0.8x24	Porcelain	Rectified	Matte		10	
0.8x0.8	Porcelain	Rectified	Matte			
6x12 Covebase	Porcelain	Rectified	Matte		20	

# TAPESTRY TILE PERFORMANCE DATA

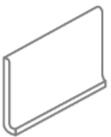
Physical Properties	Test ASTM	North American Standard A137.1	Results
Water Absorption	C373	≤0.5%	Comply with ANSI A137.1
DCOF Average Dynamic Coefficient of Friction	BOT 3000 test	≥0.42	≥0.42
Resistance to freeze/thaw cycling	C1026	As reported	Resistant
Warpage (edge)	C485	Warpage $\pm$ 0.4% or $\pm$ 0.05 in	Comply with ANSI A137.1
Warpage (diagonal)	C485	Warpage ± 0.4% or ± 0.07 in	Comply with ANSI A137.1
Wedging	C502	± 0.25% or ± 0.03 in	Comply with ANSI A137.1
Chemical Resistance	C650	As reported	Unaffected
Breaking Strength	C648	250 lbf or greater	Comply with ANSI A137.1
Thickness	C499	Range: 0.04 in	Comply with ANSI A137.1



# **PRODUCT DESCRIPTION**







## **TAPESTRY**

\$0.00

- <u>Description</u>
- Additional information

1-2 WEEK LEAD TIME

**AVAILABLE COLORS** 

Coffee Dark Grey Ivory Silver White

Please contact the office for availability. 402-475-1300

### **RECOMMENDED INSTALLATIONS**

Floor Wall Exterior

#### **SHARE THIS STYLE**



**GENERATE PDF** 

### **ADDITIONAL INFORMATION**

MaterialFabricFinishMattePrice\$

Tapestry quantity

Add to cart

SKU: tapestry

Categories: Porcelain & Ceramic Tile, Trade Professionals

### **TAPESTRY AVAILABLE SIZES**

Sizes	Type Style	Finish Thicknes	s Sqft/Cartoi	n Pieces/Box	Recommended Grout Joint
12x24	Porcelain Rectified	Matte	13.56	7	
6x24	Porcelain Rectified	Matte	3.88	4	
0.8x24	Porcelain Rectified	Matte		10	
0.8x0.8	Porcelain Rectified	Matte			
6x12 Covebase	Porcelain Rectified	Matte		20	

## **TAPESTRY TILE PERFORMANCE DATA**

Physical Properties	Test ASTM	North American Standard A137.1	Results
Water Absorption	C373	≤0.5%	Comply with ANSI A137.1
DCOF Average Dynamic Coefficient of Friction	BOT 3000 tes	t ≥0.42	≥0.42
Resistance to freeze/thaw cycling	C1026	As reported	Resistant
Warpage (edge)	C485	Warpage $\pm$ 0.4% or $\pm$ 0.05 in	Comply with ANSI A137.1
Warpage (diagonal)	C485	Warpage $\pm$ 0.4% or $\pm$ 0.07 in	Comply with ANSI A137.1
Wedging	C502	$\pm$ 0.25% or $\pm$ 0.03 in	Comply with ANSI A137.1

Physical Properties	<b>Test ASTM</b>	North American Standard A137.1	Results
Chemical Resistance	C650	As reported	Unaffected
Breaking Strength	C648	250 lbf or greater	Comply with ANSI A137.1
Thickness	C499	Range: 0.04 in	Comply with ANSI A137.1

## **RELATED PRODUCTS**




## **METRO**

\$0.00



## **TIMBER**

\$0.00



**CEMENTI** 

\$0.00